

Logging into the GCS eBook Shelf

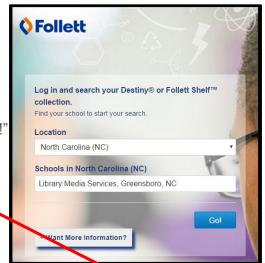
- Step 1: (Students & Teachers can only log into their schools site).
 o go to www.gofollett.com
- Step 2: Select your Location (North Carolina)
- Step 3: Type your School Name, Select your school, and click "Go!"
 - Students must select their current school until August 1

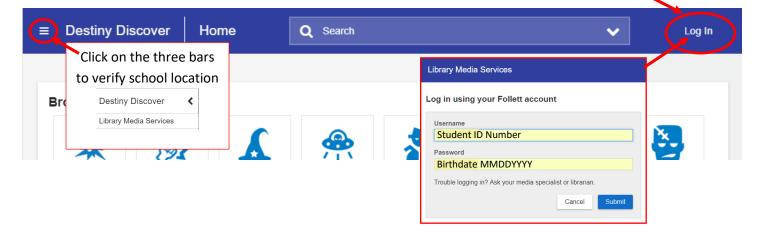
• <u>Step 3:</u> Click "Login" in the upper right corner of the screen Enter the students login information

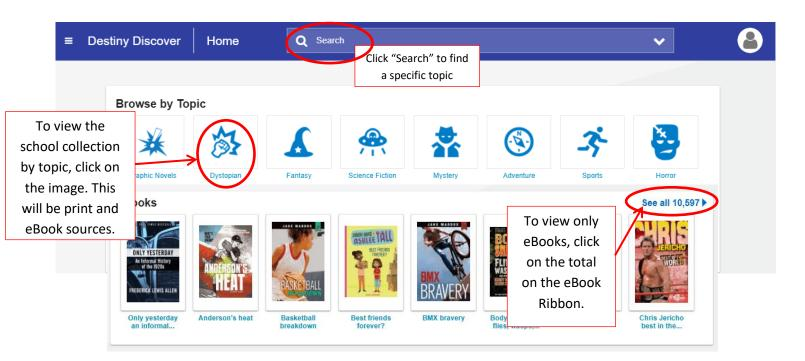
USERNAME: Student ID #

PASSWORD: Birthday (mmddyyyy)

- Make sure the student's school is in the upper corner.
- STAFF log-ins UN: <u>email username</u> PW: <u>email username</u>

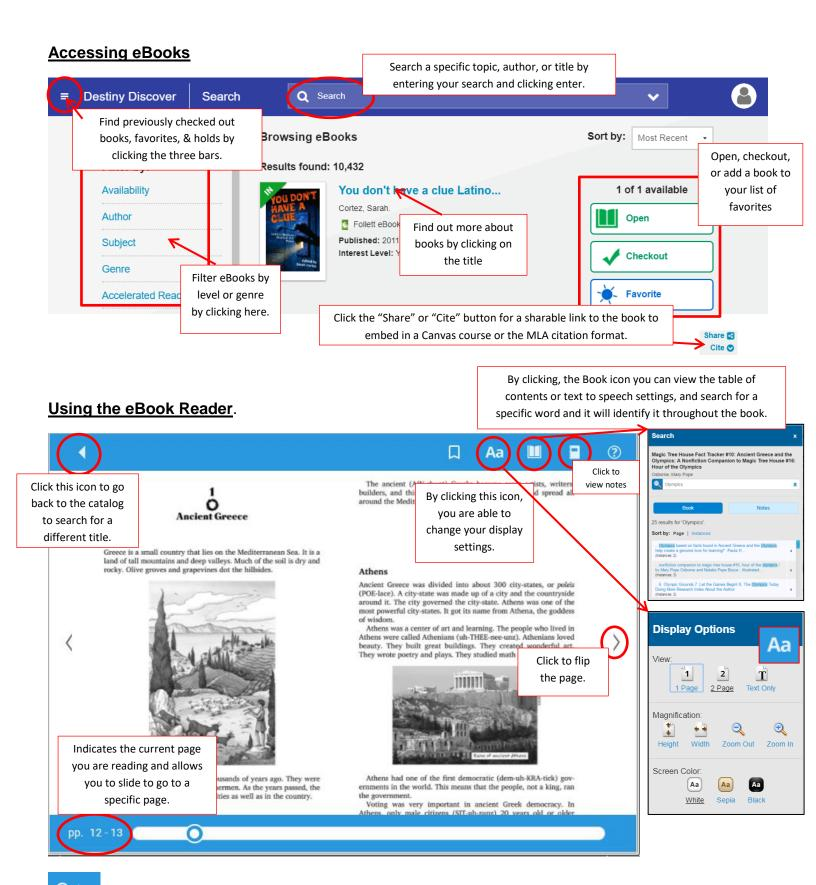






You will see ribbons for eBooks, Audiobooks, and Interactive books (if available at your site).


Over 200 audiobooks and 10,000 ebooks are available to GCS students.



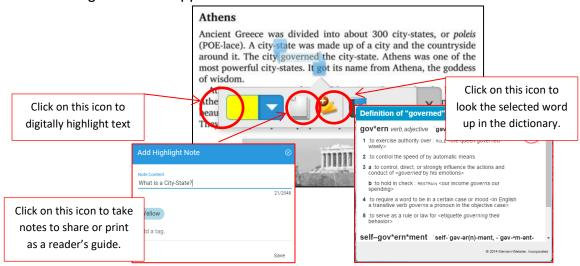
Some titles also have a Play button for text to speech. This is book specific and may or may not be on the title you select.

Looking up words, taking notes and highlighting text

Hold your mouse over a word and do a "long press" to select a word,
 Use the handlebars to select a sentence or passage.



• The following menu will appear.



If you have questions or issues, please contact your School Library Media Coordinator (SLMC)



NOTES: